

## AIR QUALITY MONITORING MONTHLY MONITORING REPORT CARNWATH ROAD RIVERSIDE (CARRR) SEPTEMBER 2018

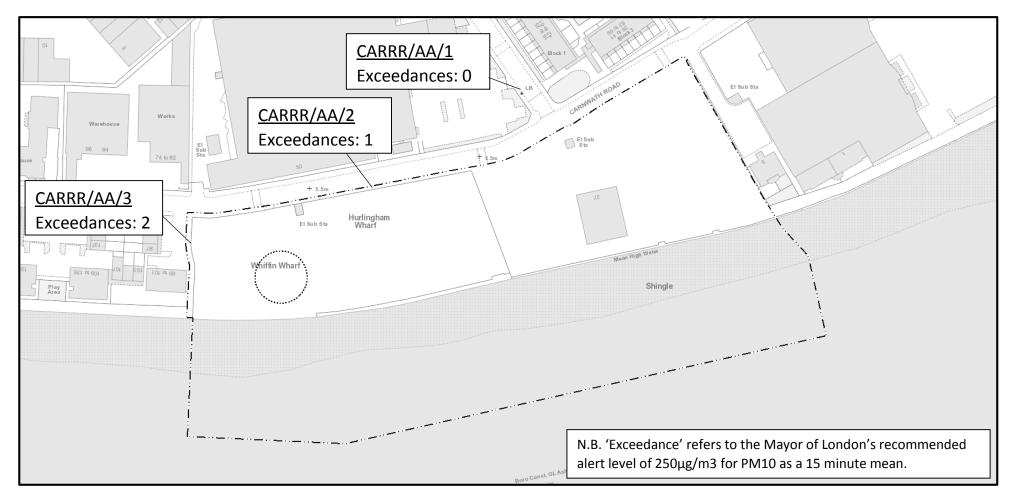
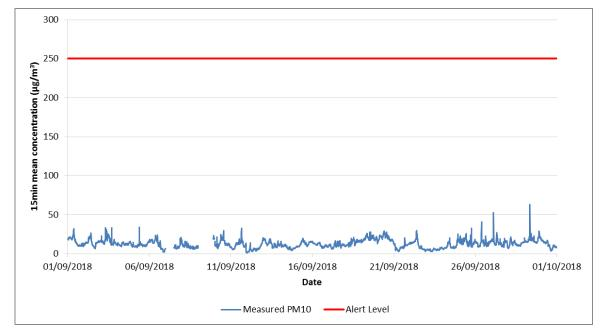
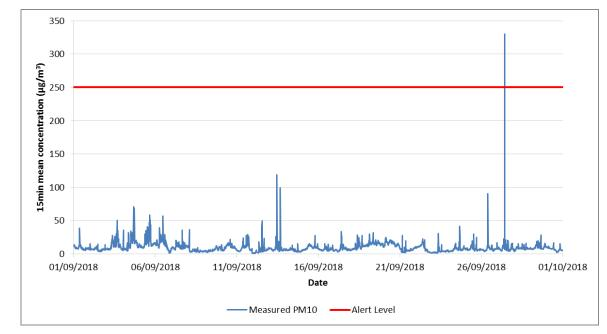




Figure 1 Graph of 15-min PM<sub>10</sub> Concentrations at CARRR/AA/1: September 2018

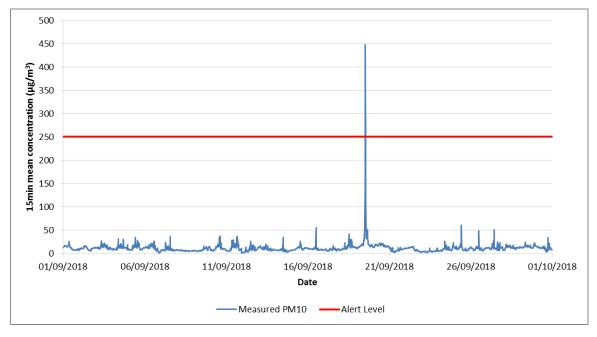


## Figure 2 Graph of 15-min PM<sub>10</sub> Concentrations at CARRR/AA/2: September 2018









Osiris Monitor ID	Average PM <sub>10</sub> Concentration (µg/m <sup>3</sup> )	Data Capture (%)	Number of Exceedances of the 15-Minute PM <sub>10</sub> Alert Level of 250 μg/m <sup>3</sup> .
CARRR/AA/1	12.7	94.2	0
CARRR/AA/2	9.5	99.9	1
CARRR/AA/3	11.2	99.9	2

Alert ID	Source of Dust	
CARRR/AA/3_W 38_1	On inspection of the area an operative was observed to be sweeping prior to arrival of a road sweeper later in the	
CARRR/AA/3_W 38_2	afternoon. No dust was seen to be arising from this activity. It was fairly windy in the early afternoon although surfaces were dampened to minimise the risk of suspension of dust. Offsite, a vehicle was being loaded with 1 tonne bags at the time of the investigation however the engine of the vehicle was switched off.	
CARRR/AA/2_W 39_1	Not caused by site activities. Monitor was being maintained at the time of the exceedance.	